
RECESSED CEILING LUMINAIRE



RECESSED MOUNTED CEILING LUMINAIRE FOR ACCOMMODATION AND PUBLIC AREAS

Design	According to rules of maritime classification societies and relevant standards
Housing	Galvanized steel, powder coated white (RAL9016)
Diffuser	Clear polycarbonate, ice crystal structure
Mounting	Mounting set for ceilings 23–55 mm
Cable entry	2 inlets for cables max. Ø 13 mm
Protection class	IP20 / IP44 in conjunction with ceiling, IP20 with louver
Weight	7.9 kg
Light source	Linear LP LED modules
Wattage	Max. 40 W
CCT (color)	3,000 K or 4,000 K
Luminous flux	3,100 lm
CRI	≥ 80
Voltage	220–240 V AC
Frequency	50–60 Hz

PART NO.

DE38L

5111009710-xxx

PART NO.

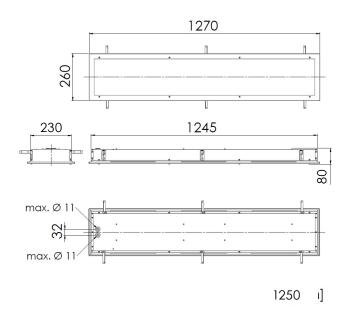
Icecrystal cover (DE38L)

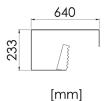
SPARE PARTS

7931002100

EXTRAS

- > 120 V AC execution
- > 24 V DC execution
- > Dimmable
- > Emergency battery back-up
- > Different mounting sets
- > Different louvers and diffusers
- > 4 inlets for cables max. Ø 13 mm







LIGHTPARTNER GMBH & CO. KG AM MOHRENSHOF 7 · 28277 BREMEN · GERMANY +49 (0)421-87 195-0 · SALES@LIGHTPARTNER.DE

Technical modification reserved without prior notice

