
BERTH LIGHT

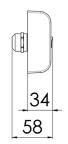


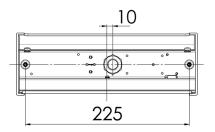
STANDARD CONFIGURATION



SLIM BERTH LIGHT WITH SWITCH AND DOUBLE USB CHARGING PORT FOR CABINS









Housing/Cover Black or white polycarbonate with opal diffuser Specials 2 USB A charging ports Mounting 2 holes, Ø 5 mm Cable entry 1 cable gland Protection class IP20 Linear LP LED module Light source Wattage 3 W Luminous flux 250 lm CCT (color) 3,000 K

AVAILABLE FEATURES

≥ 80

CRI

	EMI proof
TO STATE OF THE ST	Shock proof
	Vibration resistant

YOUR REQUIREMENTS

Please contact us for different configurations or further information on this luminaire type. Based on your requirements, the final part number will be provided.

Technical modification reserved without prior notice.

